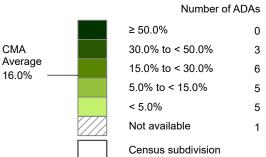
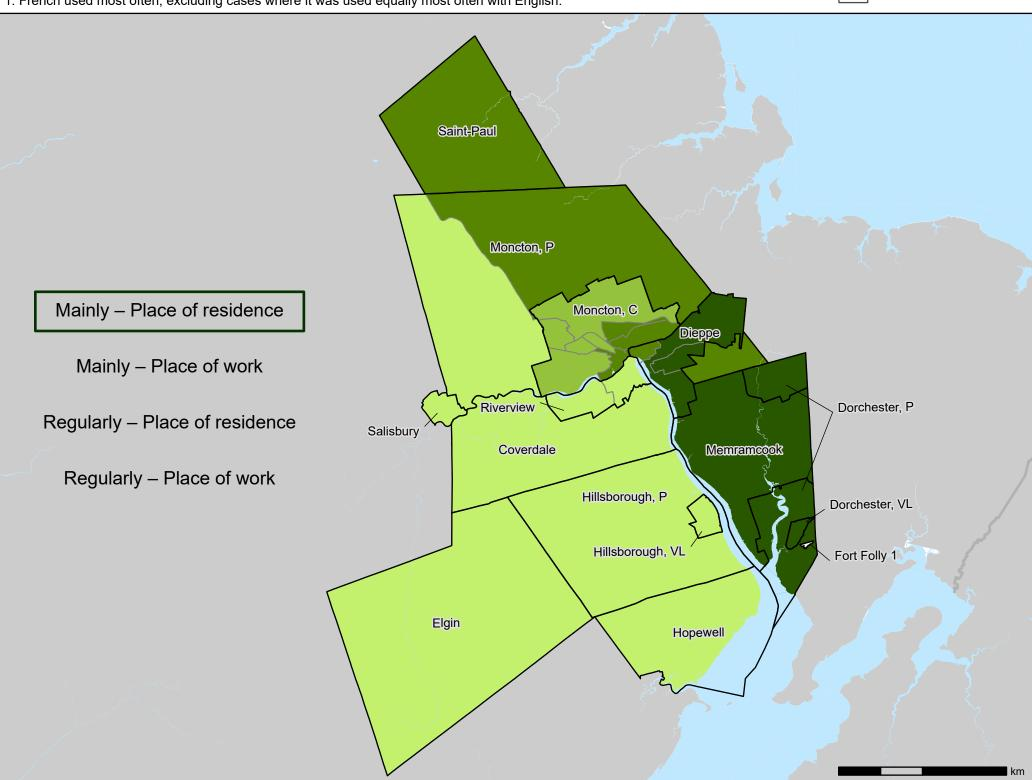
Percentage of workers using French at work, 2021, by aggregate dissemination area French used mainly<sup>1</sup>, by place of residence



1. French used most often, excluding cases where it was used equally most often with English.



Canada

Percentage of workers using French at work, 2021, by aggregate dissemination area French used mainly<sup>1</sup>, by place of work<sup>2</sup>

≥ 50.0% 0

CMA
Average
17.1%

5.0% to < 50.0%

5.0% to < 15.0%

6

< 5.0%

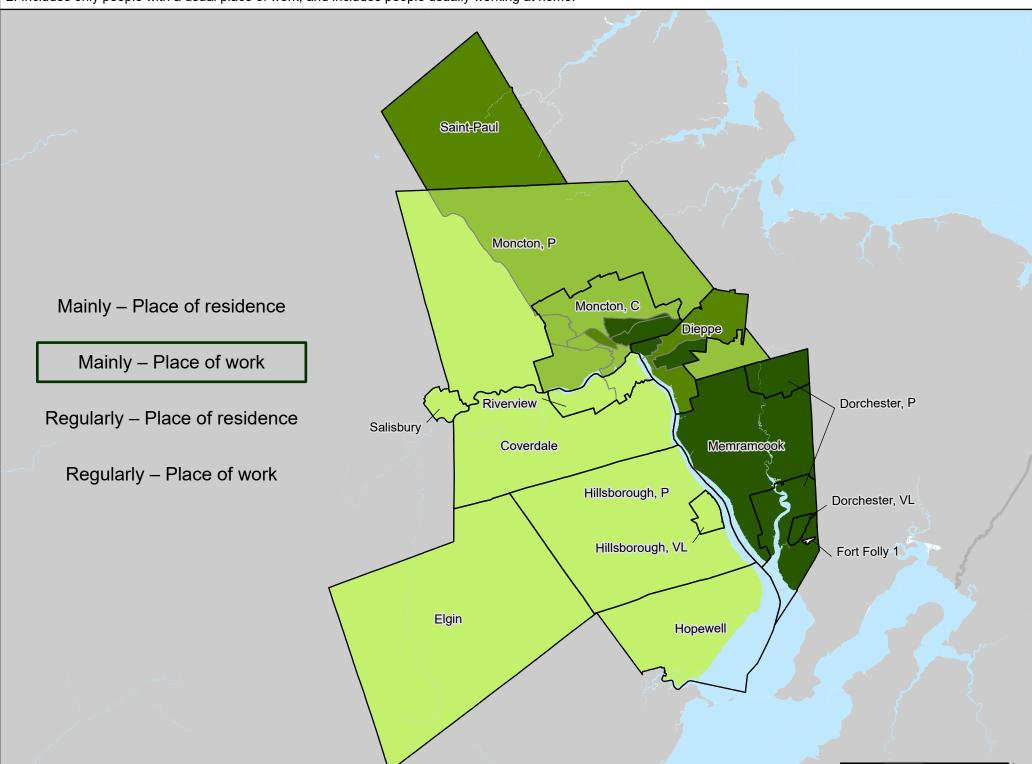
Not available

1

Census subdivision

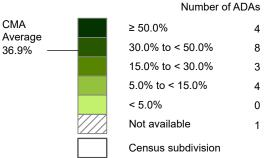
Number of ADAs

- 1. French used most often, excluding cases where it was used equally most often with English.
- 2. Includes only people with a usual place of work, and includes people usually working at home.

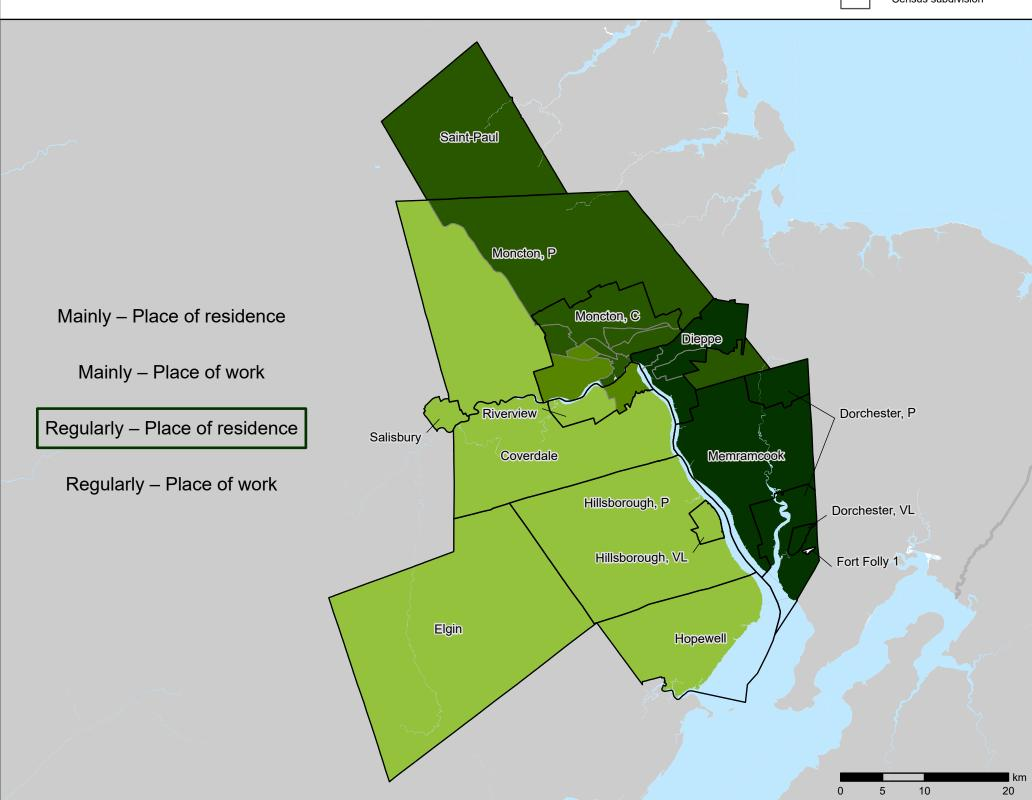


10

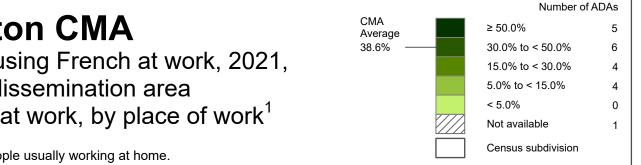
Percentage of workers using French at work, 2021, by aggregate dissemination area French used regularly at work, by place of residence



CMA



Percentage of workers using French at work, 2021, by aggregate dissemination area French used regularly at work, by place of work<sup>1</sup>



1. Includes only people with a usual place of work, and includes people usually working at home. Saint+Paul Moneton, P Mainly - Place of residence Moneton, C **Dieppe** Mainly – Place of work Riverview Dorchester, P Regularly - Place of residence Salisbury Coverdale Memramcook Regularly - Place of work Hillsborough, P Dorchester, VL Hillsborough, VL Fort Folly 1 Elgin Hopewell